

#### **KEY RHODE ISLAND FACTS**

- Sexual activity among youth begins as early as sixth grade and increases as young people age, as follows: 4% of 6th graders, 16% of 9th graders, and 68% of 12th graders have ever had sex.
- Among sexually active high school students, 13% used no method to prevent pregnancy.
- 77% of high school students indicated that they had been taught about HIV/AIDS in school.
- STD rates in RI increased 41% from 2015-2019 among all ages.

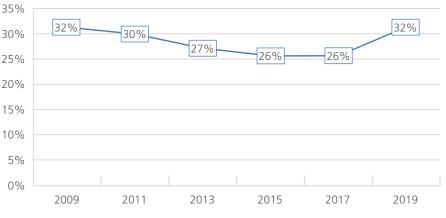


# ADOLESCENT SEXUAL HEALTH

### 2020 DATA BRIEF

#### **SEXUAL BEHAVIORS**

Current Sexual Activity Among High School Students, Rhode Island, 2009 - 2019



The percentage of high school students who are currently sexually active (defined as sexual intercourse within the past three months) has remained unchanged since 2009.

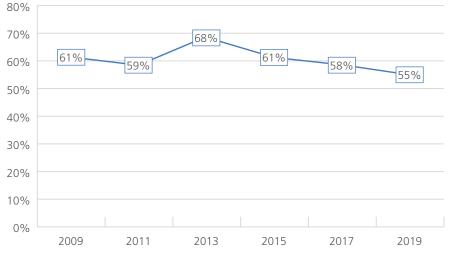
Source: 2019 Rhode Island Youth Risk Behavior Survey.

#### **DID YOU KNOW?**

The percentage of sexually active high school students reporting condom use at last intercourse has decreased from:



Sexually Active High School Students Reporting Condom Use At Last Sexual Intercourse, Rhode Island, 2009 - 2019



Source: 2019 Rhode Island Youth Risk Behavior Survey.



#### **DID YOU KNOW?**

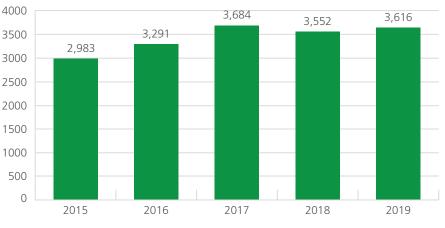


## of chlamydia cases in 2019 were among individuals 24 and younger.

- Chlamydia cases have increased 21% among individuals 24 years and younger since 2015.
- Chlamydia is easy to cure with a prescription once an individual tests positive.
- Left untreated, chlamydia can cause infertility and pain in both women and men. Once diagnosed, it is easily cured with antibiotics.

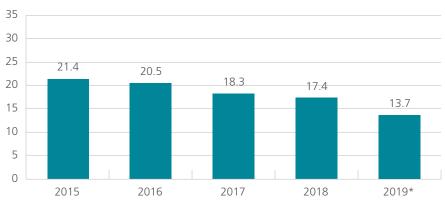
#### SEXUAL HEALTH OUTCOMES

Reported Cases of Chlamydia Among Individuals age 24 and younger, Rhode Island, 2015 - 2019



Source: Rhode Island Department of Health.

#### Pregnancy Rates per 1,000 Females, Age 15 - 19, Rhode Island, 2015 - 2019\*



• Rhode Island is first in New England for unintended pregnancy rates (17.4 per 1,000 girls aged 15-19).

Source: Rhode Island Department of Health.

\*2019 data is provisional



For sexual health information and resources, download RIDOH's RIghtTime app: righttimeapp.com



This data brief updates the RIDOH and Rhode Island Department of Education's Adolescent Sexual Health 2016-2020 Rhode Island Profile. To read the full profile, visit: health.ri.gov/publications/healthprofiles/ AdolescentSexualHealth.pdf

#### **DID YOU KNOW?**



Teen pregnancy rates have decreased 38.9% since 2012. Rhode Island's 2018 repeat teen birth rate of 15.3% has increased from 12.8% in 2016.