


State-Supplied Vaccine (SSV) Program Enrollment Instructions

Rhode Island Department of Health
Office of Immunization

Table of Contents	<u>Page</u>
SSV Login	<u>2</u>
SSV Practice Menu	<u>3</u>
Patient Profile	<u>4</u>
Influenza Doses Reservation	<u>5</u>
Medical Practice Information	<u>8</u>
Contact Information	<u>9</u>
Licensed Vaccine Provider List	<u>10</u>
Emergency Preparedness Plan	<u>11</u>
SSV / VFC Terms & Conditions	<u>14</u>
Enrollment Confirmation	<u>15</u>
Enrollment Completion	<u>16</u>

Revised: June 2023

SSV Login



Go to https://kidsnet.health.ri.gov/vaccine and select either the SSV Login link or, if you are a KIDSNET/RICAIR Provider, the KIDSNET Login link. Follow the instructions on the page to log in to the enrollment system:

1. SSV Login

All currently enrolled practice may log into the SSV Program enrollment site using their SSV PIN and Medical License Number. Enter your entire PIN (including any alpha prefixes such as "AV", E or "H"). For the license number, use credentials (e.g., MD) plus the five digits of your lead provider's license number. If you are enrolling multiply sites, you must use a separate computer or browser for each site. For SSV Login assistance, contact your Immunization Representative or Lauren Piluso at 222-4639 or lauren.piluso@health.ri.gov

If you need additional assistance, please contact your assigned immunization representative whose name and contact info can be found on each page of the online enrollment.

2. KIDSNET/RICAIR Login

Providers who participate in KIDSNET/RICAIR may access the upcoming season's enrollment by logging into KIDSNET with their assigned User ID and password. For KIDSNET/RICAIR Login assistance, please call the HELP Desk at 222-5960, or contact Janet Limoges at 222-7681 or janet.limoges@health.ri.gov.

3. First Time Enrollment

If you are not currently enrolled in the 'Immunize for Life' State-Supplied Vaccine (SSV) Program and wish to enroll for the first time, contact Nicole Selema at 222-4631 or nicole.selema@health.ri.gov.

First-time enrollees will be eligible to receive the upcoming season's vaccines at the start of the new fiscal year – July 1st. Back to Table of Contents 2

SSV Practice Menu



RI DEPARTMENT OF HEALTH -RIDOH PIN: Family Practice

Logged in as:

NICOLE SELEMA Practice Contact: 401-222-4631

Immunization Rep: 401-222-4639

Lauren Piluso

Backup Pandemic Vaccine Contact:

Contact:

Vaccine Contact:

Pandemic Vaccine

SSV Practice Menu

Enrollment Year: Lead LVP Lic.:

MD13479 I ALIREN PILUSO 401-222-4639 lauren.piluso@health.ri.go LAUREN PILUSO

401-222-4639 lauren.piluso@health.ri.go MEAGHAN JOYCE 401-222-1580

Override date/time:

Instructions Guide

- . Enroll annually for the state fiscal year (July 1 June 30) in which you wish to order vaccine.
- · Each Medical Practice location must enroll separately.
- · All pages of enrollment must be completed.
- · Read and print the Enrollment Confirmation page.
- . Follow any required steps if indicated on the Enrollment Confirmation page in order to complete the enrollment process.

- . DO NOT USE THE FORWARD or BACK ARROW of your internet browser
- . Use the NEXT button to save data and move to the next page.
- . Use PREVIOUS button to return to a page.
- . When RETURN TO MENU is used, data on that page is not saved.

Maintain Practice Information Links 2019 SSV Enrollment (Available 04/25/2018

Ocean State Management of State Supplied Immunizations System (OSMOSSIS)

Enter OSMOSSIS (Vaccine Ordering Module)

OSMOSSIS Self Study Data Logger Cloud Login For issues involving vaccine order or delivery, contact: Denise, Cappelli@health.ri.gov 401-222-6737

Verify that the SSV PIN and Practice Name are correct and that this is the practice you wish to enroll.

The **Practice Header** will be displayed at the top of each page of the enrollment. (For demonstration purposes, this information may be missing from some of the following slides in order to fit the primary information around the specific topic on the screen.)

Read the instructions, and then click on the 2023 SSV Enrollment link.

Patient Profile

Practice: Alpha Name: RI DEPARTMENT OF HEALTH -RIDOH Enrollment Year: 1600 Family Practice Lead LVP Lic.: MD13479 Logged in as: 1600 Vaccine Contact: 401-222-4639 lauren,piluso@health.ri,gov NICOLE SELEMA LAUREN DILLISO Pandemic Vaccine Practice Contact: 401-222-4631 401-222-4639 Contact: MEAGHAN JOYCE Backup Pandemic Immunization Rep: 401-222-4639 401-222-1580 Vaccine Contact: Type of Data Used to Determine Patient Population (choose all that apply) Medicaid Claims Provider Encounter Data EHR / KIDSNET Billing System Other (must describe): At least one selection is required Vaccine Needs - Patients Only Section A. Estimate the number of Patients, by age group, expected to receive vaccine during the twelve month period ending 05/30/2019 1-6 YEARS 7-18 YEARS 19-24 YEARS **Patient Count** VFC / Uninsured Eligibility Indicate the number of patients in each category expected to receive vaccine during twelve month period ending 06/30/2019 Medicaid 0 Uninsured Underinsured * N/A TOTAL "Underingured includes children with health ingurance that does not include vaccines or only covers specific vaccine types. In addition, to receive VFC vaccine, underinsured children must be vaccinated through a Federally Qualified Health Center (FQHC). (All RI public health centers, such as: Providence Community Health Centers, Thurdermist Health Centers, etc.) "Other underingured are children that are underingured but are not eligible to receive federal vaccine through the VFC program because the provider or facility is not a FOHC All fields must contain a numeric quantity (including '0' quantities) Next Return to Menu Previous HEALTH

Practice Profile

This page is asking for your **patient** information numbers. You must provide accurate/current information regarding your patient demographics and insurance status by age group. This section now includes a box in which you must select the source of the data you are providing. Sources of data can include your billing system, EHR (electronic health record system), Encounter Form, etc. If you need help in determining this information, check with your billing personnel for assistance.

Note: VFC vaccines are for patients <19 years of age only.

Influenza Doses Reservation

Practice: RIDOH

Alpha Name: RI DEPARTMENT OF HEALTH -RIDOH

1600 Family Practice

Logged in as: 1600

PTN:

NICOLE SELEMA

Practice Contact: 401-222-4631 nicole.selema@health.ri.gov

Lauren Piluso Immunization Rep: 401-222-4639

Lauren.Piluso@health.ri.gov

Enrollment Year: 2022 Lead LVP Lic.: MD13479

Pandemic Vaccine

Backup Pandemic

Vaccine Contact:

Contact:

LAUREN PILUSO Vaccine Contact:

401-222-4639 lauren.piluso@health.ri.gov

LAUREN PILUSO 401-222-4639

lauren.piluso@health.ri.gov MEAGHAN JOYCE

401-222-1580 meaghan.joyce@health.ri.gov

Please complete this page to reserve State Supplied influenza vaccine for the 2022-2023 Influenza Season. This page only needs to be completed

Reminder: The information you provide on this page does not constitute an order. It is only used to reserve flu vaccine supply for the upcoming season. To order vaccine during the season, you will need to submit orders weekly through OSMOSSIS (more information below). There are no automatic influenza vaccine shipments.

Important Information

- Providers are required to submit orders via the OSMOSSIS Weekly Influenza Vaccine Ordering module to receive their shipments. Influenza vaccine may be ordered once every five business days or after the previous order has been received, whichever comes last.
- · Vaccine release will be based on the amount of vaccine received by RIDOH from the vaccine manufacturers (e.g. if RIDOH has received 30% of its annual Adult supply, providers will be able to order up to 30% of their annual Adult reservation).
- The amount of vaccine available to order will be on providers' order screens as "MAX" allowed.
- Providers can order no more than their total reserved amount until RIDOH receives 100% of total supply. After that date, providers will be allowed to exceed their reservation by 20%, if supply
- · Each season there is a shipping blackout period (approximately Dec 20 Jan 2), please plan accordingly.

Previously Reported Doses Administered

For the 2022-2023 season, providers are allowed to reserve up to 20% over the total number of doses reported as administered last season. A practice that has never ordered flu vaccine previously will be allowed to reserve up to 250 doses, with the ability to order additional doses to replenish doses reported as administered.

You reported the following Doses Administered for the 2021-2022 influenza season.

6 Mo-18 Yrs (Injectable)	2-18 Yrs (Flumist)	19+ Yrs	65+ Yrs (Enhanced)	Total 2021-2022 Doses Administered	Total 2022-2023 Doses Available for Order
0	0	4	0	4 *	10

* Your "Reserved Totals" below cannot exceed your Total 2022-2023 Doses Available for Order listed above

If the supply available to your medical practice is not sufficient for the entire season, please complete this page for the maximum allowed and then submit an Influenza Vaccine Reserve Modification Form to your Immunization Rep with a detailed explanation as to why you need additional supply.

This section is specific to **flu vaccine** needs for **both staff AND patients**. "Reservation" refers to the amount of flu vaccine that you estimate will be needed for the entire upcoming flu season.

Note: reserving flu vaccine doses during enrollment does not constitute an actual order.

After flu vaccine becomes available in September or October, you will be instructed on how to *order* your already reserved flu vaccine via the OSMOSSIS online ordering system.

Providers are allowed to reserve up to 120% of the flu vaccine doses that were reported as administered during the previous flu season.

(Continued on next page)

Influenza Doses Reservation (cont.)



Providers will be required to order influenza vaccine by age group, not by vaccine product/brand. RIDOH will group supply based on the age group the vaccine was purchased for and fill orders based on ANY available product purchased for that age group.

Reservation Notes:

Your total Reservation amount cannot exceed the "Total 2022-2023 Doses Available for Order".

All state-supplied influenza vaccines are preservative and latex-free. All vaccine are quadrivalent

Important: Medicare Fee-For-Service (MFFS) Patients:

For enrollment or dose administration purposes, MFFS patients are no longer being categorized separately from other patients. Therefore, there are no separate "reserve order" or dose administration categories required for this population. For the 2021-2022 season practices will not have to reimburse RIDOH for doses administered to MFFS patients.

Medical Practice Information

Throughout enrollment, red asterisks (*) indicate required fields.

This record is to be submitted to and kept on file at the Rhode Island Department of Health and must be updated in accordance with Federal policy. Please review the information and make any necessary corrections. If there are any blank spaces, fill in the information. Click the [Next] button to proceed to the next step.		
dical Practice Information	* Required Fields	
Legal Practice Name:*	RIDOH	
Federal Employer Identification Number: *	111111111	
Hospital Affiliated Practice (optional):	○ Yes ● No	
Check if the Practice has a dedicated storage unit for vaccine: *	☑ Refrigerator *	
Freezer Type - Required for storage of frozen vaccine (e.g. varicella vaccine): *	O None O Standard Only O Ulta-Cold Only Both Standard and Ultra-Cold	
ling Address and Phone		
ling Address and Phone	3 CAPITOL HILL	
_	3 CAPITOL HILL ROOM 309	
Address Line1: *		
Address Line1: * Address Line2:	ROOM 309	
Address Line1: * Address Line2: City: *	ROOM 309 PROVIDENCE	
Address Line1: * Address Line2: City: * State: * Zip Code: *	ROOM 309 PROVIDENCE RI	
Address Line1: * Address Line2: City: * State: * Zip Code: *	ROOM 309 PROVIDENCE RI 02908-0000	
Address Line1: * Address Line2: City: * State: * Zip Code: * (Required telephone format example: 40	ROOM 309 PROVIDENCE RI 02908-0000 1-222-4602. For extension please use X123 format.)	

Save

Return to Menu

Verify or update the information on this page, including current address, backline phone number, telephone extension, alternate phone number, and practice name and affiliation, if applicable.

Hospital Affiliated Practice: Select **Yes** if your practice is associated with a hospital-based organization (Lifespan, CharterCARE, etc.)

Please note that you must have an approved refrigerator unit (and freezer, if storing Varicella and MMRV vaccine) to receive vaccines. Dorm-style units (having just one exterior door with a freezer compartment within the fridge unit), are not allowed. Combination units can only the refrigerator portion on the unit.

Please make sure to check the appropriate Refrigerator and Freezer boxes that apply. If you are a pediatric practice or administer Varicella or MMRV vaccines, then you must also check the freezer box in order to be eligible to receive frozen vaccines.

Back to Table of Contents 7

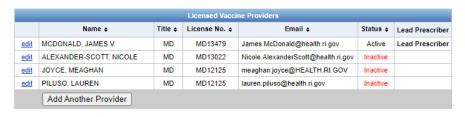
Contact Information

Practice:	RIDOH		
Alpha Name:	RI DEPARTMENT OF HEALTH -RIDOH	Enrollment Year:	2022
PIN:	1600 Family Practice	Lead LVP Lic.:	MD13479
Logged in as:	1600	Vaccine Contact:	LAUREN PILUSO 401-222-4639 lauren.piluso@health.ri.gov
Practice Contact:	NICOLE SELEMA 401-222-4631	Pandemic Vaccine Contact:	LAUREN PILUSO 401-222-4639
Immunization Rep:	Lauren Piluso Backup Pandemic n Rep: 401-222-4639 Vascing Contract 401-222-1580		MEAGHAN JOYCE 401-222-1580
∆ Best busines	Lauren.Piluso@health.ri.gov	accine and office cor	meaghan.joyce@health.ri.gov itact names * Required Fields
Routine Va	accine Contact (Ordering,	Storage & Ha	ndling)
First Nam	LAUREN		
Last Nam	e:* PILUSO		
Provide I	back line phone number or extension	on. Required telepho	ne format example: 401-222-4602
Phone: *	401-222-4639	Ext:	
Alt. Phor	401-499-9434	Ext:	
CDC doe	es not accept email addresses longe	er than 40 characters	
Email: *	lauren.piluso@hea	alth.ri.gov	
Pandemic	Vaccine Contact (Orderin	ng Storage & H	landling)
_	demic Vaccine Contact is the same as		
First Nam			
Last Nam			
	FILUSO		
Provide I	back line phone number or extension 401-222-4639	on. Required telepho	ne format example: 401-222-4602
Alt. Phor			
		Ext:	
CDC doe	es not accept email addresses longe		•
	lauren.piluso@hea	aith.n.gov	
Backup Pa	andemic Vaccine Contact	(Ordering, Sto	rage & Handling)
First Nam	MEAGHAN		
Last Nam	e: JOYCE		
Provide I	back line phone number or extension	on. Required telepho	ne format example: 401-222-4602
Phone:	401-222-1580	Ext:	
Alt. Phor	ne:	Ext:	
CDC doe	es not accept email addresses longe	er than 40 characters	•
Email:	meaghan.joyce@h	nealth.ri.gov	
Office Con	ntact (Alternate Vaccine Co	ontact)	
First Nam	MICOLL		/
Last Nam	SELEMA		/
Provide	back line phone number or extension		o format example: 401-222-4602
Alt. Phor	401-222-4631	Ext:	/
	es not accept email addresses longer	Ext:	
KIDSNET/RIC	AIR Group Administrator		
1	ET/RICAIR Group		↓
			•
	Assignment of KIDSNET/RICAIR Group Administrator		
Click b	ere for information about KIDSNET/RICAIR Group Administra	stor duties	

Ensure that vaccine, office, pandemic and back-up pandemic contact information is accurate and current. We require the **Vaccine Contact and Office Contact** (Alternate Vaccine Contact) not be the same person. Once enrolled, it is the practice's responsibility to update this information whenever necessary.

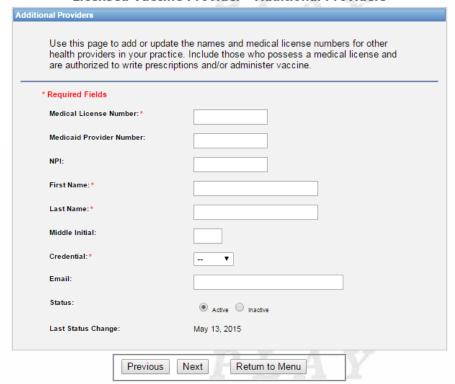
To request a change in the KIDSNET/RICAIR Administrator, check the designated box and indicate the responsible individual in the space provided.

Licensed Vaccine Provider List



Return to Menu

Licensed Vaccine Provider - Additional Providers



The Licensed Vaccine Provider list should consist of the Lead Physician (Medical Director) and all other medical staff that are licensed to write prescriptions for medication/vaccines.

If you need to add a new Licensed Vaccine Provider (a Rhode Island-licensed professional who can prescribe vaccine), click Add Another Provider. Complete all required fields and click Save. The new provider should now be visible on your list of providers.

If you need to modify information about an existing provider, click the edit link next to the provider's name. NOTE: An e-mail address is required for the Lead Vaccine Provider. Other licensed providers who wish to receive notifications from RIDOH should also supply their email addresses on this page.

Vaccine Management Plan

Each practice must maintain a Vaccine Management Plan. This plan must be provided to the Office of Immunization each program year during re-enrollment. The Vaccine Management Plan must be available for your Immunization Program Representative to review during a site visit or upon request.

The Vaccine Management Plan must include the following:

- 1. Contact information for Vaccine Coordinator/Vaccine Contact
- 2. Contact information for Back-up Vaccine Coordinator/Office Contact
- 3. Roles and responsibilities of coordinators
- 4. Practice procedures for vaccine ordering
- 5. Practice plan for receiving vaccine
- 6. Practice plan for vaccine inventory control
- 7. Practice plan for monitoring the storage unit and temperature

A template for the Vaccine Management Plan can be found at https://health.ri.gov/publications/plans/VaccineManagementPlan.pdf

The Vaccine Management Plan must be reviewed by the practice each year during re-enrollment. The practice must update and re-upload the Vaccine Management Plan during re-enrollment if there are any changes to the personnel or procedures listed in the plan.

Do you have a Vaccine Management Plan?*

) Yes 🔾 No

-Upload Vaccine Management Plan - VM

If you do not have a VMP on your computer in .doc, .docx, .pdf, .xps, or .txt format:

- 1. Click here to get a copy of a VMP template.
- 2. Complete the template and save to your computer, noting where it is saved.
- 3. Providers must have a full copy of their VMP available during a site visit from RIDOH.

Once you have a VMP saved on your computer:

- 1. Click the "Add..." button below.
 - a. A file selection window will open.
 - b. Find where you saved your VMP.
 - c. Double click on your VMP document.
 - d. The file selection window will close and return you to the Upload VMP page.

Each State-Supplied Vaccine (SSV) provider enrolled practice must have and maintain a Vaccine Management Plan (VMP).

The VMP should be maintained and updated whenever there are staffing changes to the Vaccine and Back-up Vaccine Coordinator and/or procedures change. This plan must be provided to the Office of Immunization each program year during re-enrollment. The VMP must be available for your Immunization Program Representative to review during a site visit or upon request.

Vaccine Storage Emergency Preparedness Plan

Vaccine Storage Emergency Preparedness Plan

Alternate vaccine storage can include the following, although the first two are highly recommended:

- 1. Identify and arrange with an alternate storage facility (e.g. hospital, fire department, nursing home, etc.) with a backup generator, where the vaccine can be properly stored during an emergency. It must be a facility where someone is always present. Please note that for transport and alternate storage, vaccines must be packed in qualified containers; AND, a temperature monitoring device (TMD) must be placed with the vaccine in the container. The temperature probe goes in the container right next to the vaccines and the device stays out and rests on top of the container; OR
- Have a generator on-site and identify an alternate storage location as indicated above; the backup is needed in case of vaccine unit or generator malfunction; OR
- 3. If you cannot find an alternate site, you can use qualified containers and pack outs to store vaccines temporarily and safely at your office. Always place a TMD with the vaccines; OR
- 4. <u>During an emergency only</u>, if a site cannot implement the above options, vaccines can be stored at home with a generator in a vaccine unit that is solely designated for vaccine and is monitored with a CDC-required TMD. Please note that vaccines must be packed out in qualified containers for transport.

Back-Up Storage Facilities

Emergency Preparedness Plan Alternate Storage Site(s) for Enrollment Year 2019

Providers without back-up power (generator) should list an alternative vaccine storage site where vaccine will be relocated during a times of emergency due to power outage, impending weather emergency, mechanical failure, or any other incident that may result in loss of vaccine.

Arrangements are to be made in advance with the alternate locations. Please list all required information below regarding agreements to store vaccine on behalf of the practice. If you are unable to find an alternate site nearby, please select Option 2 or 3, noting that you must have the equipment and supplies readily available at your practice or residence.

Note: The Vaccine Storage Emergency
Preparedness Plan is formerly known as the
"Storage Disaster Plan"

Every enrolled practice must have a **Vaccine Storage Emergency Preparedness Plan** to safeguard state-supplied vaccines in the event of a mechanical failure, emergency, or natural disaster.

All practices are required to select at least one of the three options on this page, even if you have a back-up power source (e.g., generator). This is to prevent loss should your back-up power source fail to operate properly.

If you choose to use an alternate facility, you will need to provide the name, address, etc. of your alternate facility within this enrollment application. Please confirm with the facility before providing this information to ensure they have adequate space to store your vaccine in the event of an emergency.

Back to Table of Contents 11

Vaccine Storage Emergency Preparedness Plan (cont.)

Required Fields			
0	Does your	practice have a back-up generator?*	
Mus	st select at	least one of the three options below:	
	Option 1 (che	ck to enable - highly recommended for providers without a back-up generator)	
•	supermarket weather pred or when you	ccine Storage sites consist of local hospital, retirement home, fire station, another practice, c, or retail pharmacy. Arrangements should be made in advance to store your vaccine when dictions call for such inclement weather (tornadoes, hurricanes, ice, severe snow storms, etc.) r vaccine storage equipment cannot be fixed or the power cannot be restored within 6 hours. In your vaccine, call the location to ensure their back-up power is working.	
	Facility Name: *	Cranston Armory	
		Cranston St.	
	Address List 2:	Cranson St.	
		Providence	
		RI	
	Zip Code: *	02903	
	Contact Name: *	MVF	
	Emergency Phone: *	(Required telephone format example: 401-222-4602. For extension please use X123 format.) 401-222-5988	
	Date Arranged: *	06/01/2017 Image: Open at a green and a street of the stre	
	Option 2 (che	ck to enable - highly recommended for providers with a back-up generator)	
	selecting	fied containers and pack outs to store vaccines temporarily and safely at your office. By this option, you affirm that your practice has the necessary supplies needed to store the roperly. Supplies must be readily available for inspection during a RIDOH site visit.	
	Option 3 (che	ck to enable – For Emergencies Only)	
	solely des	ng this option, you affirm that you have a generator and stand-alone storage unit at your residence ignated for vaccine storage during an emergency event. Please supply the address where the vaccine lated during the emergency.	
	Facility Name:	Cranston Armory	
	Address List 1: *	Cranston St.	
	Address List 2:		
	City: *	Providence	
	State: *	R	
	Zip Code: *	02903	

If your practice does not have a back-up power source, we strongly recommend that you provide the information for an alternate site for vaccine storage.

You will need to continue to keep your completed **Emergency Preparedness Plan** updated and available in your office for review during SSV site visits.

In the **Date Arranged** box, you must select, in the calendar icon to the right of the box, the date on which you made this arrangement with the alternate facility. This arrangement should be reconfirmed every year.

Vaccine Storage Emergency Preparedness Plan (cont.)

Upload Emergency Preparedness Plan Addendum (Recommended) 1. If you do not have a Vaccine Storage Disaster Plan on your computer in .doc, .docx, .pdf, or .txt format: 1. Click here to get a copy of a Vaccine Storage Emergency Preparedress Plan Complete the template and save to your computer, noting where it is saved. 3. Providers must have a full copy of their Vaccine Storage Emergency Preparedness Plan available during a site visit from RIDOH. 2. Once you have a Vaccine Storage Disaster Plan saved on your computer: 1. Click the "Add ... " button below. A file selection window will open. b. Find where you saved your Disaster Plan. c. Double click on your Vaccine Storage Emergency Preparedness Plan d. The file selection window will close and return you to the Upload Vaccine Storage Emergency Preparedness Plan page. 2. Verify that you have the correct document and that "Done" appears under the 3. If the correct document was not selected click the "Clear All" button and Add the correct document. 4. Click Next or Save to complete the upload process. Click "Add..." button and select disaster plan file to upload (doc, docx, pdf, or txt files only): Add. Previous Next Return to Menu

If your Emergency Preparedness Plan from last year was not saved on your computer, or you wish to complete a new one, select the here link to bring up the Vaccine Storage Emergency Preparedness Plan template. Be sure to save the plan on your computer for easy updating.

Note: Uploading your Emergency Preparedness Plan during online enrollment is **optional**.

Once saved, you may upload the completed template to the Enrollment system. To upload, click + Add... and select the appropriate file.



RIDOH

Rhode Island Department of Health

Capyright 2003-2010 Rhade taland Department of resith

SSV / VFC Terms & Conditions

Department of Health

Logged in as:

Practice Contact:

Immunization Rep:

Immunization State-Supplied Vaccine (SSV) Program Agreement to Participate

Alpha Name: RI DEPARTMENT OF HEALTH -RIDOH 1600 Family Practice

401-222-4631

Lauren Piluso

Lead LVP Lic.:

Vaccine Contact:

Contact: Backup Pandemic Vaccine Contact:

Enrollment Year:

MD13479 LAUREN PILUSO 401-222-4639

2022

LAUREN PILUSO 401-222-4639 MEAGHAN JOYCE

Immunization State-Supplied Vaccine (SSV) Program Agreement to Participate **Before proceeding: Click to Read Agreement**

Medical Director: KIM CRAWFORD, MD

By typing the name of the Medical Director below, I am certifying that, subject to the penalties of perjury, the following statements are true and accurate:

- I am the Medical Director stated above (or I have been duly authorized by the Medical Director stated above to
 execute documents on his behalf or her behalf, including the attached document entitled "Immunization State-Supplied Vaccine (SSV) Program, Rhode Island Child and Adult Immunization Registry (RICAIR), and KIDSNET Agreement to Participate – Terms & Conditions" (the Terms & Conditions))
- I have read and comprehended the Terms & Conditions
- . I agree to abide by the Terms & Conditions, as set forth therein, with the intention to be legally bound

✓ I accept the terms and conditions in this agreement

2022

MD07139 KIM CRAWFORD

401-647-7412

KIM CRAWFORD

401-647-7412

Federal Vaccines for Children (VFC) Program Terms & Conditions

Practice: CRAWFORD FAMILY MEDICINE CRAWFORD FAMILY MEDICINE Alpha Name: DTNI -1120 Adult Practice

Logged in as: Larsen

KIM CRAWFORD

Practice Contact: 401-647-7412

Heidi Wallace Immunization Rep: 401-222-4631 **Enrollment Year:** Lead LVP Lic.:

Vaccine Contact

Pandemic Vaccine Contact:

Backup Pandemic

Enrollment requires that you read and agree to the Terms and Conditions of the State Supplied Vaccine (SSV) Program.

If your practice vaccinates patients younger than 19 years of age, you are also required to read and agree to the Terms and Conditions of the Vaccines for Children (VFC) Federal Program.

To accept these Terms and Conditions and continue with the enrollment process, click the I accept... checkbox before clicking Next.

You may print the Terms and Conditions for your records. RIDOH no longer requires a signed printed copy due to electronic signature being captured when accepting the Terms and Conditions.

Federal Vaccines for Children (VFC) Program Agreement

Before proceeding: Click to Read Agreement

Medical Director or Equivalent: KIM CRAWFORD, MD

The official VFC-registered health care provider signing the agreement must be a practitioner authorized to administer pediatric vaccines under state law, who will also be held accountable for compliance by the entire organization and its VFC providers with the responsible conditions outlined in the provider enrollment agreement. The individual listed here must sign the provider agreement.

By signing this form, I certify on behalf of myself and all immunization providers in this facility, I have read and agree to the Vaccines for Children enrollment requirements listed above and understand I am accountable (and each listed provider is individually accountable) for compliance with these requirements.

> I accept the terms and conditions in this agreement Signed by: Previous Next Return to Menu

Enrollment Wizard Confirmation

Enrollment Wizard Confirmation Click here to print a copy of this page 2022 - 2023 Enrollment Year State Supplied Vaccine #: Lead Vaccine Prescriber License: KIDSNET/RICAIR Group Administrator: Practice: Online Enrollment Date: Vaccine Authorization: For all recommended age groups. The following requirements MUST BE met before the practice can be certified and begin ordering vaccines on July 1, 2022. Required Actions for new Practices: An orientation and site visit, or its equivalent, is required for all new practices and those ordering vaccines for the first time. Required Actions for all Practices: · Prior to ordering, complete the Annual SSV/OSMOSSIS Training. A link to the training can be found on the SSV Once all requirements have been met and submitted, your Immunization Program Representative will review the information and certify your practice for 2022 - 2023 enrollment. Agreements Click to display or print the Immunization State-Supplied Vaccine (SSV) Program Agreement Click to display or print the Federal Vaccines for Children (VFC) Program Agreement

Enrollment Confirmation

Please print a copy of the **Confirmation** page for your records. Click **Finish** to return to the SSV Menu Page.

Enrollment Conditions

Please review and follow the **Enrollment Conditions** to submit any additional required information to RIDOH. Your practice will need to meet all Enrollment Conditions before it may be certified and allowed to participate in the SSV/VFC Program.

If you are new to the Vaccines for Children (VFC) Program (vaccines for children <19 years of age), you will also need to schedule an orientation visit by contacting Meaghan Joyce at 222-1580 or Meaghan.joyce@health.ri.gov.

Enrollment Completion

Department of Health

Alpha Name: RI DEPARTMENT OF HEALTH -RIDOH

1600 Family Practice

Logged in as:

Practice Contact: 401-222-4631

nicole.selema@health.ri.gov Lauren Piluso

Immunization Rep: 401-222-4639 Lauren.Piluso@health.ri.gov Enrollment Year: Lead LVP Lic.:

Vaccine Contact:

Pandemic Vaccine

Backup Pandemic

Vaccine Contact:

Contact:

MD13479

2022

LAUREN PILUSO 401-222-4639

lauren.piluso@health.ri.gov LAUREN PILUSO 401-222-4639

lauren.piluso@health.ri.gov MEAGHAN JOYCE 401-222-1580 meaghan.joyce@health.ri.gov

Welcome to the Enrollment site for State Supplied Vaccine.

- . Enroll annually for the state fiscal year (July 1 June 30) in which you wish to order vaccine
- · Each Medical Practice location must enroll separately. All pages of enrollment must be completed.
- Read and print the Enrollment Confirmation page.
- · Follow any required steps if indicated on the Enrollment Confirmation page in order to complete the enrollment process.

- DO NOT USE THE FORWARD or BACK ARROW of your internet browser
- Use the NEXT button to save data and move to the next page.
- · Use PREVIOUS button to return to a page.
- . When RETURN TO MENU is used, data on that page is not saved.

Maintain Practice Information Links

Enroll 2020 - (Available 06/01/2019)

View Practice Profile View Influenza Vaccine Supply Reservation Page Medical Information Delivery Instructions

Contact Information Licensed Vaccine Provider List

Vaccine Storage Emergency Preparedness Plan (VSEPP) View Vaccine Storage Emergency Preparedness Plan (VSEPP) (uploaded 09/12/2013)





Ocean State Management of State Supplied Immunizations System (OSMOSSIS)

Enter OSMOSSIS (Vaccine Ordering Module)

OSMOSSIS Self Study Data Logger Cloud Login For issues involving vaccine order or delivery, contact: Denise.Cappelli@health.ri.gov 401-222-6737

RTDOH



Rhode Island Department of Health Copyright 2003-2010 Rhode Island Department of Health



















Meaghan Joyce | 222-1580

Meaghan.joyce@health.ri.gov

For KIDSNET/RICAIR questions, contact:

For Vaccines for Children (VFC) Provider

Janet Limoges | 222-7681

janet.limoges@health.ri.gov

After clicking **Finish**, you will return to the SSV Practice Menu page where you started.

Once your enrollment is certified by RIDOH you will notice that there are now links to each of the enrollment sections, where you can make edits or updates at any time.

To exit the system, click **Logoff** in the yellow box, or simply close your internet browser.

For general enrollment or vaccine questions, or to find out who your RIDOH immunization representative is, contact:

Lauren Piluso | 222-4639

Lauren.piluso@health.ri.gov