

# Influenza Surveillance Report

2022-2023 Season Summary October 2, 2022 – May 20, 2023 Rhode Island

Report prepared by Abby Berns, MPH and Virginia Cafferky, MPH Candidate Center for Acute Infectious Disease Epidemiology Division of Emergency Preparedness and Infectious Disease

## Influenza Surveillance Report: Rhode Island, 2022-2023 Flu Season

- Rhode Island Department of Health maintains a multi-faceted influenza surveillance system containing the following sources of data:
  - Sentinel surveillance (ILINet)
  - State Health Laboratory surveillance
  - Hospital surveillance
  - Respiratory illness outbreaks surveillance in congregate care settings
  - Emergency room syndromic surveillance
  - Influenza-associated death reporting
- Influenza cases are not individually reportable, so the influenza surveillance system components allow the monitoring of viral trends, morbidity, and mortality within Rhode Island
- This report contains data from all of the above surveillance systems, providing a complete understanding of the 2022-2023 influenza season.
- While surveillance continues year-round, this report covers the active influenza season, which lasts from MMWR Week 40-MMWR Week 20, or October-May.

## 2022-2023 Influenza Season: National Summary



- Nationally, the 2022-2023 season was a long flu season, (20 weeks of influenza-like illness above baseline this season, compared to 21 weeks above baseline during the 2018-2019 season, which was the longest season in 10 years).
- In the United States, there were 176 pediatric deaths nationally during the 2022-2023 season<sup>1</sup>.
- Influenza activity increased earlier than usual during the 2022-2023 season, with influenza-like illness peaking in mid-November.
- Influenza A (H3N2) viruses predominated, although Influenza A (H1N1) 2009 viruses circulated throughout the season as well.
- Influenza vaccination was thought to provide substantial protection this season, reducing the risk of having to seek care for influenza A by 54% among adults <65 (interim vaccine effectiveness).<sup>2</sup>

1. https://www.cdc.gov/flu/weekly/index.htm

2. https://www.cdc.gov/mmwr/volumes/72/wr/mm7208a1.htm

## 2022-2023 Influenza Season: Rhode Island Summary



- The 2022-2023 season suggested a return to pre-COVID influenza activity levels, with earlier peaks (December) than in prior seasons.
- The percent of influenza-like illness (%ILI) surpassed the regional baseline during the 2022-2023 season, unlike the 2021-2022 season.
- There were 32 influenza-associated deaths and 101 non-COVID respiratory outbreaks at congregate living facilities.
- The Rhode Island State Health Laboratories (RISHL) tested 13,123 specimens for influenza; 1,586 were positive.
- 5,579 specimens at hospitals tested positive for influenza during the season. Of those who tested positive, 819 individuals were hospitalized.
- The predominant strain of influenza circulating in Rhode Island was influenza A (H3N2), although influenza A (H1N1) 2009 circulated throughout the season. There were lower levels of influenza B than in many seasons.



# U.S. Outpatient Influenza-like Illness Surveillance Network (ILINet)

## ILINet: Sentinel Provider Surveillance



- The U.S. Outpatient Influenza-like Illness Surveillance Network (ILINet) is a national surveillance system that provides information on outpatient influenza-like illness, independent of laboratory testing.
- Influenza-like illness is: a fever and a cough and/or a sore throat
- Percent influenza-like illness (% ILI): the number of patients seen with ILI divided by the total number of patients seen in a given week.
- 31 community-based outpatient practices and emergency departments participated during the 2022-2023 season.
  - Urgent cares, family practitioners, pediatricians, university health services, and CVS MinuteClinics.
  - Emergency rooms from 10 hospitals are also sentinel sites.
- Data are reported weekly to CDC and RIDOH.

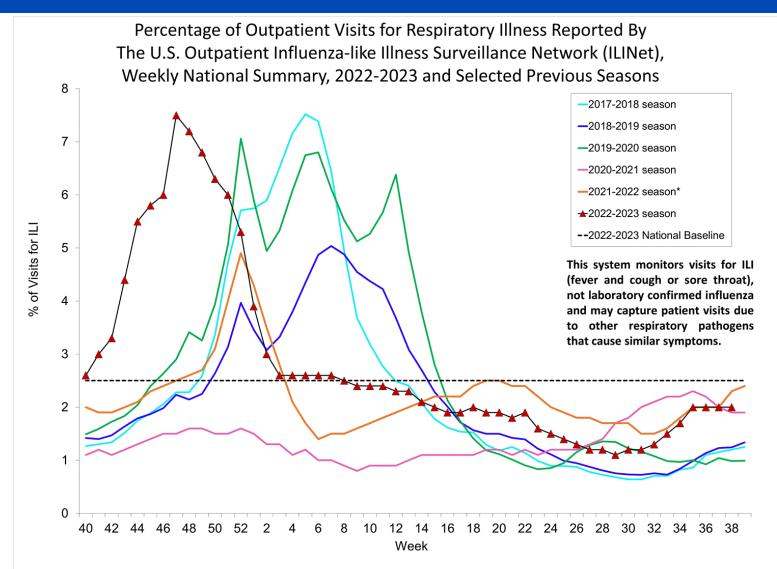
## ILINet: Data Summary



- **Nationally**, the percentage of outpatient visits related to influenza-like illness (%ILI) peaked in mid-November, with 7.47% percent of all visits related to ILI.
- In Rhode Island, the %ILI peaked in late December, with 6.97% percent of all visits related to ILI.
- ILI remained above the **regional** baseline for 8 weeks, from the third week of November through the first week of January.
- Rhode Island's peak ILI was slightly lower than both the country and region's peak ILI.
- The majority of ILI visits occurred in children and adults between ages 5 and 24. This is a function of ILINet's representation of outpatient visits, rather than a reflection of the burden of influenza. Older adults are hospitalized at much higher rates than children for influenza, represented more fully in later slides.

## ILINet: National Data

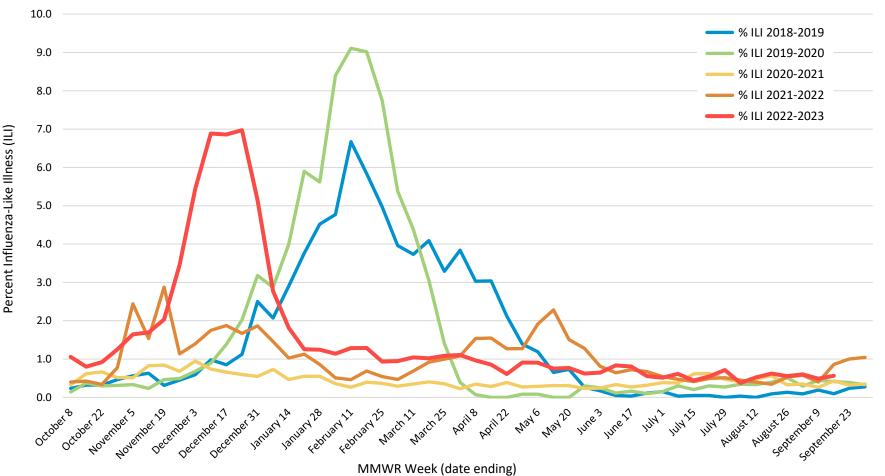




### ILINet: % ILI Comparison Among Seasons



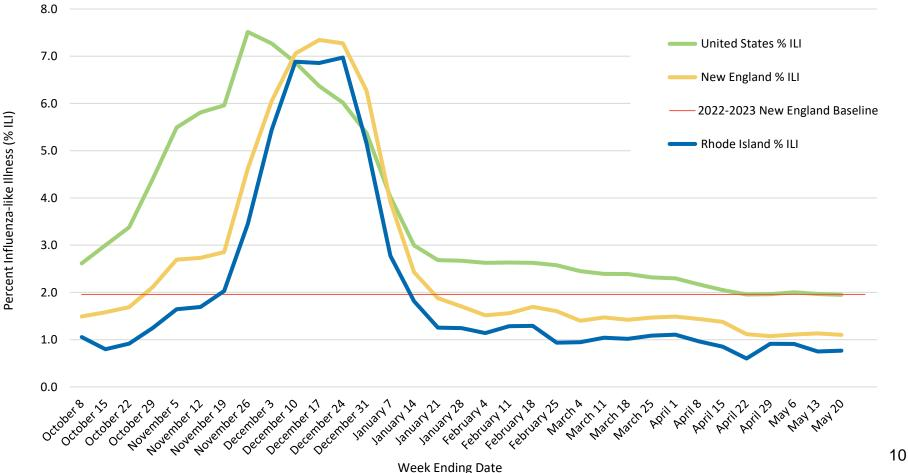
#### Percentage of Visits for Influenza-like Illness (ILI) reported by ILINet: Rhode Island, Seasons 2017-2023



#### ILINet: % ILI Comparison of Country, Region and State



#### Percentage of Visits for Influenza-like Illness (ILI) reported by ILINet: Rhode Island, New England, and the United States, 2022-2023

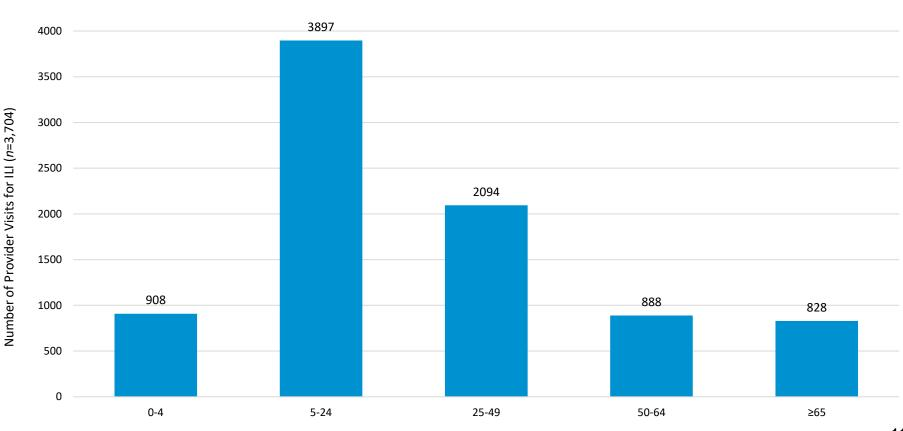


#### ILINet: Age Groups

4500



#### Number of Visits for Influenza-like Illness (ILI) Reported by ILINet Sentinel Providers in Rhode Island by Age Group, 2022-2023 Influenza Season



Age Group (Years)



# Rhode Island State Health Laboratories (RISHL)

#### Rhode Island State Health Laboratories: Influenza Testing



- RI State Health Laboratories (RISHL) performs molecular testing for influenza.
  - Provides important information on specific influenza strains circulating in Rhode Island.
  - Performs influenza A subtyping and influenza B lineage testing.
  - Helps CDC monitor antiviral susceptibility and identify novel viruses.
- Specimens are submitted to RISHL by congregate living facilities experiencing respiratory outbreaks and ILINet sentinel providers. One ILINet provider is a large health center that submits the majority of specimens.
- Any specimen submitted for influenza testing is tested for both SARS-CoV-2 and influenza.
- 13,123 specimens were tested at RISHL during the 2022-2023 season; 1,586 specimens tested positive for influenza.
- During the peak of the season, Influenza A subtyping was performed on a percentage of specimens that tested positive for Influenza A. Specimens from congregate living outbreaks are always subtyped. During the shoulders of the season, almost all specimens were subtyped.

### Rhode Island State Health Laboratories: Influenza Results



#### Influenza Test Results, RISHL, 2022-2023

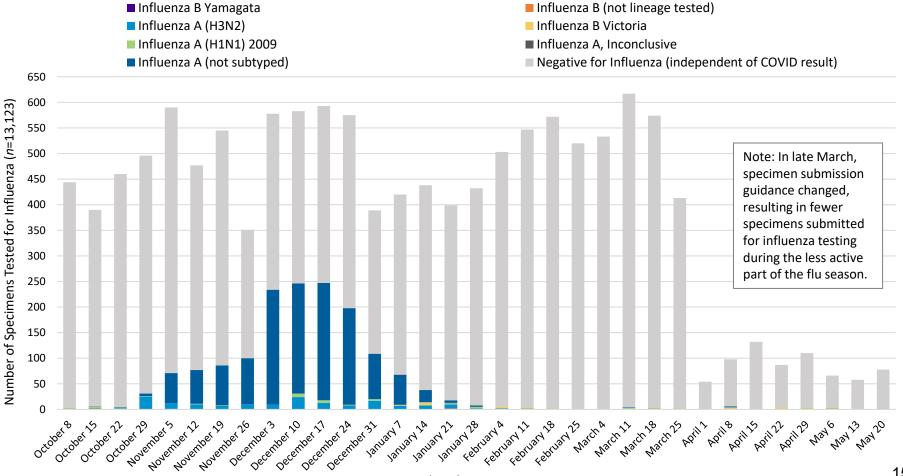
Result	2022-2023 Season Cumulative (n=13,123; 1,586 positive)	
	N	%
Influenza A (H3N2)	168	10.6%
Influenza A (H1N1) 2009	46	2.9%
Influenza A (not subtyped)	1,341	84.6%
Influenza A, inconclusive	4	0.3%
Influenza B Victoria	23	1.5%
Influenza B Yamagata	1*	0.1%
Influenza B (lineage not performed)	3	0.2%
Negative for influenza	11,537	N/A

\*Influenza B Yamagata detection was likely a result of a recent live attenuated influenza vaccine (nasal spray) administration

Rhode Island State Health Laboratories: Influenza Testing (Positives and Negatives)



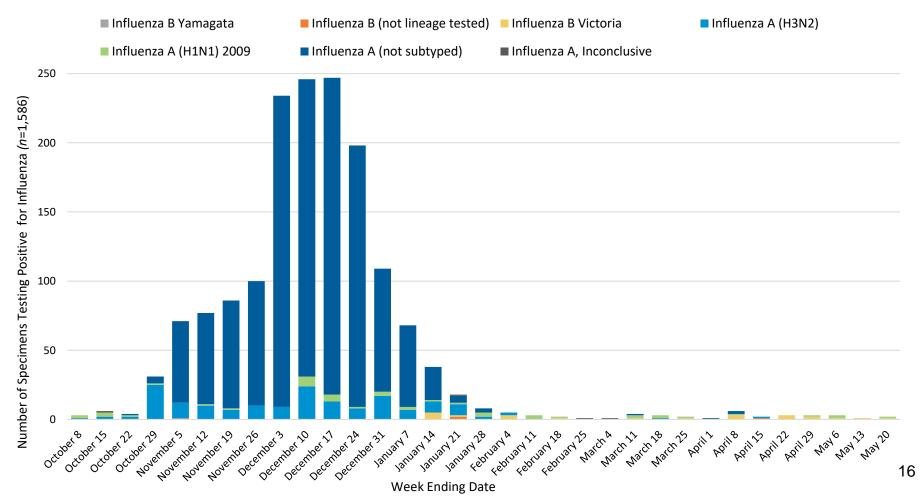
#### Specimens Tested for Influenza at the Rhode Island State Laboratories, 2022-2023 Influenza Season



Rhode Island State Health Laboratories: Influenza Testing (Positives Only)



#### Influenza-Positive Specimens, Rhode Island State Health Laboratories, 2022-2023 Influenza Season





# Hospital Influenza Tests and Hospitalizations

### Hospital Influenza Tests: Hospital Laboratory Surveillance



- All positive influenza tests at Rhode Island's 10 acute care hospitals are reported to RIDOH weekly.
- The data reported to RIDOH includes inpatient hospitalizations and emergency department visits.
- Influenza-positive hospitalizations are presented as a subset of all hospital data.
- Data include both molecular and rapid antigen testing methods.
- Not all assays subtype influenza A, which leads to a large number of unsubtyped influenza A results, represented as "Influenza A (not subtyped)"

### Hospital Influenza Tests: Data Summary

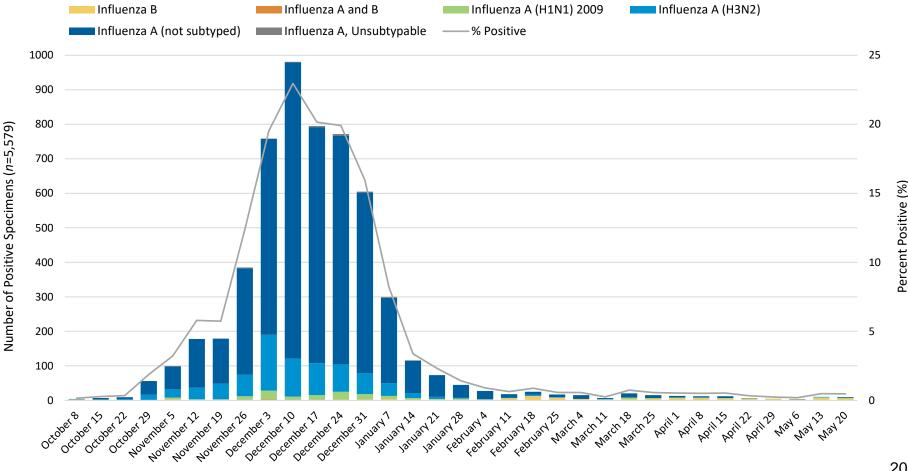


- During the 2022-2023 season, 5,579 specimens tested positive for influenza at hospital laboratories.
- Notably, there were significantly more positive influenza tests in the 2022-2023 season (n=5,579) than in the 2021-2022 season (n=2,339). There were more positive results than in the last pre-pandemic season, 2018-2019 (n=4,853), suggesting a return to pre-COVID levels of influenza. Some of this increase in positive tests may be attributable to increased testing due to COVID test practices.
- During the 2022-2023 season, 819 individuals were hospitalized for influenza.
- Positive tests at hospitals peaked in mid-December, earlier than in previous seasons. This peak was driven by influenza A viruses.
- The most common virus type was influenza A (not subtyped); the most common subtyped virus was influenza A (H3N2).

## All Hospital Influenza Positives: Strain and MMWR Week



#### All Positive Influenza Tests by Strain and MMWR Week, Rhode Island Hospitals, 2022-2023



Week Ending Date

All Hospital Influenza Positives: Strain Counts and Percentages



Positive Influenza tests by strain, Rhode Island Hospitals, cumulative season

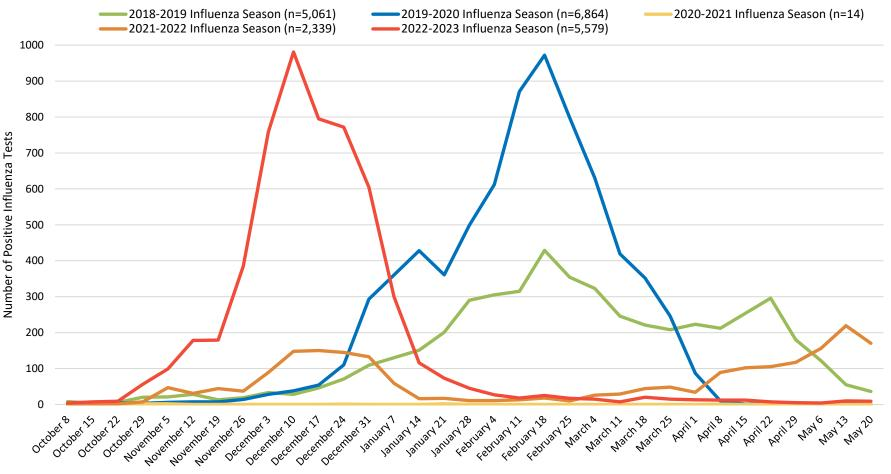
Strain	2022-23 Season Cumulative (n=5,579)*	
	Ν	%
Influenza A (Not subtyped)	4,538	81.3%
Influenza A (H3N2)	755	13.5%
Influenza A (H1N1) 2009	160	2.9%
Influenza A (Unsubtypable)	21	0.4%
Influenza B	101	1.8%
Influenza A and B	4	0.1%

\*Some counts may differ from earlier estimates due to post-season data cleaning.

### All Hospital Influenza Positives: Season Comparison



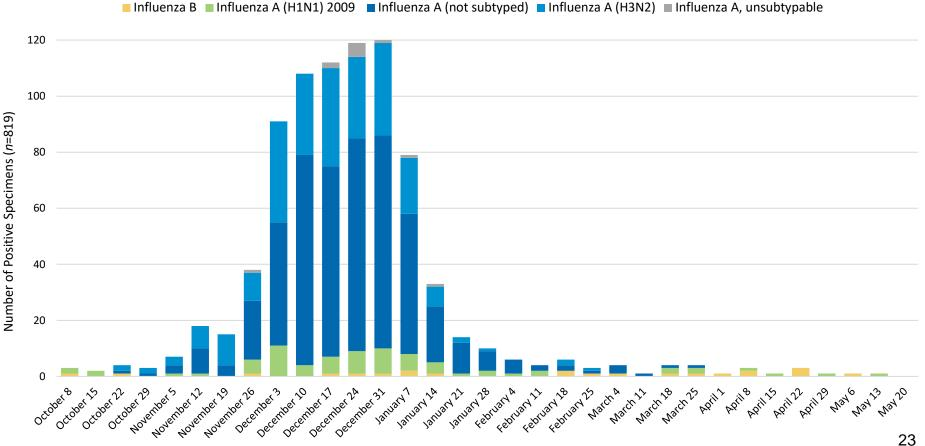
#### Positive Influenza Tests by Week, Rhode Island Hospitals, Comparison of Last 5 Influenza Seasons



### Influenza Hospitalizations: Strain and MMWR Week



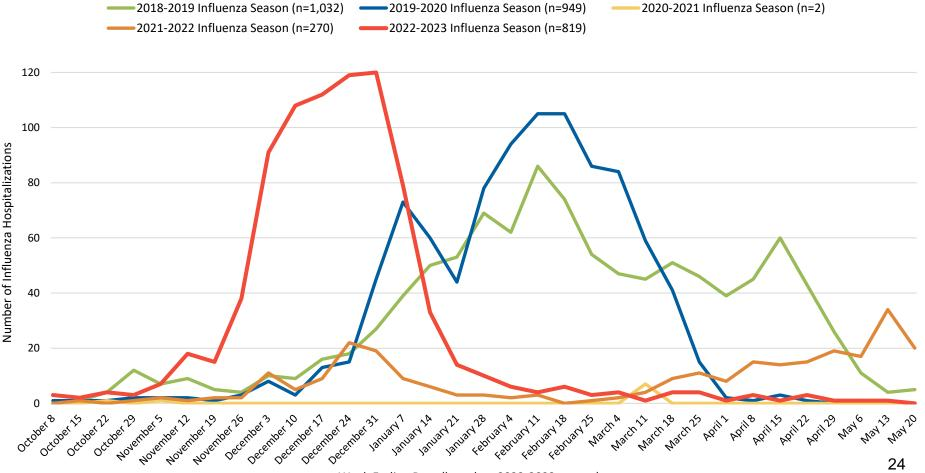
#### Influenza Hospitalizations by Strain and MMWR Week, Rhode Island Hospitals, 2022-2023



### Influenza Hospitalizations: Season Comparison



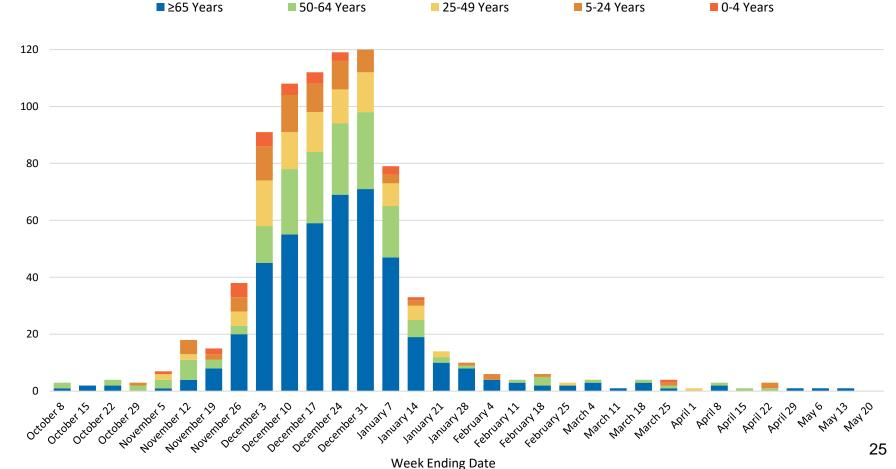
#### Influenza Hospitalizations by Week, Rhode Island Hospitals, Comparison of Last 5 Influenza Seasons



### Influenza Hospitalizations: Age Group and MMWR Week



#### Influenza Hospitalizations by Age and MMWR Week, Rhode Island Hospitals, 2022-2023

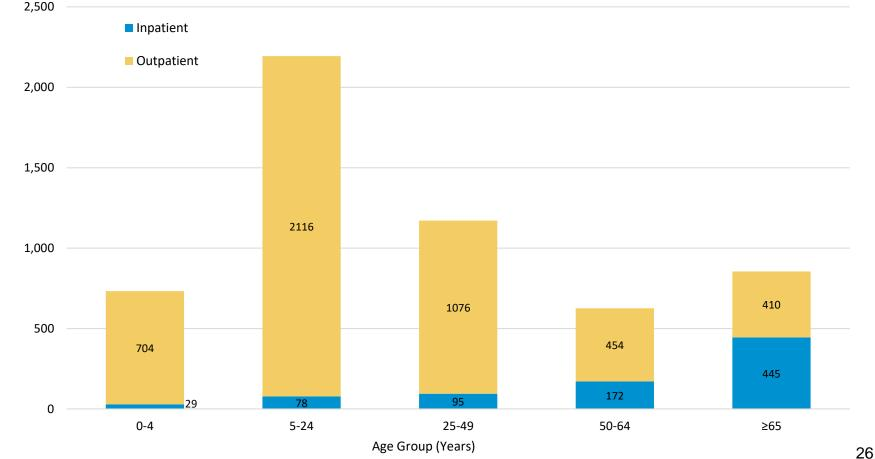


### All Hospital Influenza Tests: Age Group and Hospitalization Status

Number of Cases (n=5,579)



#### Positive Influenza Tests by Hospitalization Status and Age, Rhode Island Hospitals, 2022-2023



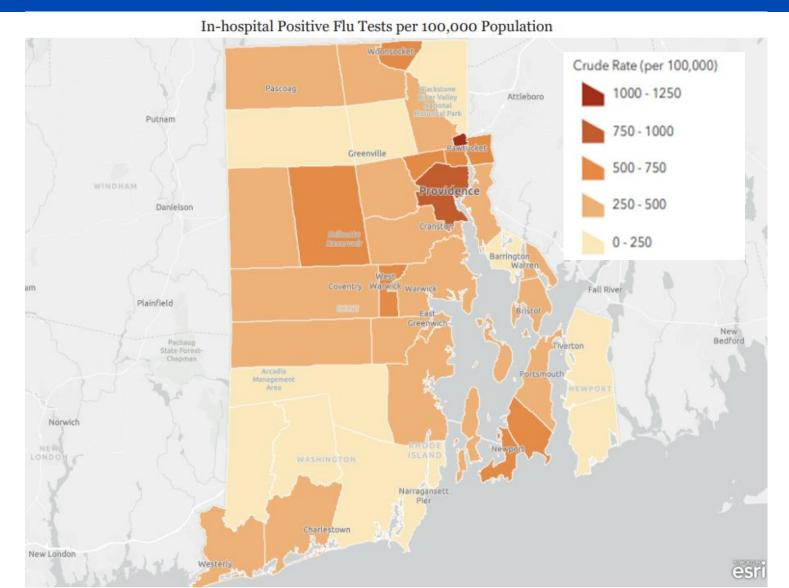
### Hospital Data: Geospatial Analysis



- In-hospital positive influenza tests and influenza-associated hospital admissions are reported by Rhode Island's 10 acute care hospitals and their associated laboratories. This data was used, with 2020 Census data, to calculate crude rates of in-hospital positive tests on the city-level.
- Mapping these rates may offer insight into the relative flu burden faced by local jurisdictions.
- Central Falls and Providence experienced particularly high rates of inhospital positive influenza tests (1208.87 in-hospital positive tests per 100,000 population and 818.61 in-hospital positive tests per 100,000 population, respectively ).
- Geospatial analysis was performed on hospitalization data, but was unable to be displayed in this report due to RIDOH's <u>Small Numbers</u> <u>Policy</u>

### All Hospital Influenza Positives: Geospatial Analysis





28

### All Hospital Influenza Positives: Rate per 100,00 population by municipality



City	Count	Crude Rate (per 100,000)*
Barrington	31	180.73
Bristol	64	284.53
Burrillville	56	346.58
Central Falls	273	1,208.87
Charlestown	20	250.09
Coventry	174	487.56
Cranston	363	437.70
Cumberland	87	238.98
East Greenwich	51	356.34
East Providence	206	437.01
Exeter	13	
Foster	13	
Glocester	23	230.60
Hopkinton	13	
Jamestown	16	
Johnston	126	426.14
Lincoln	82	363.98
Middletown	97	568.08
Narragansett	23	158.27
Newport	165	655.72
North Kingstown	94	338.96
North Providence	188	551.09
North Smithfield	37	293.93

Pawtucket	560	740	0.70
Portsmouth	58	324	4.55
Providence	1563	818	8.61
Richmond	13		
Scituate	52	500	0.77
Smithfield	53	239	9.62
South Kingstown	74	23	1.75
Tiverton	24	140	6.71
Warren	41	367	7.81
Warwick	350	422	2.59
West Greenwich	30	459	9.56
West Warwick	183	590	0.09
Westerly	65	278	8.27
Woonsocket	268	619	9.80

\*Note: Counts are only displayed if greater than 5 and rates are only \*\*\* displayed if numerator is greater than 20 per RIDOH's Small Numbers Policy. More information can be found here: <u>health.ri.gov/publications/policies/SmallNumbersReporting.pdf</u>.

Little Compton had fewer than 5 in-hospital positive influenza tests and, as a result, is not represented in this table.

Little Compton, Exeter, Foster, Hopkinton, Jamestown, and Richmond had a denominator less than 20 and, as a result, are not represented in the map. 29

### Lifespan Respiratory Pathogen Panel and Rapid Respiratory Assays: Inpatient, ER and Outpatient Tests



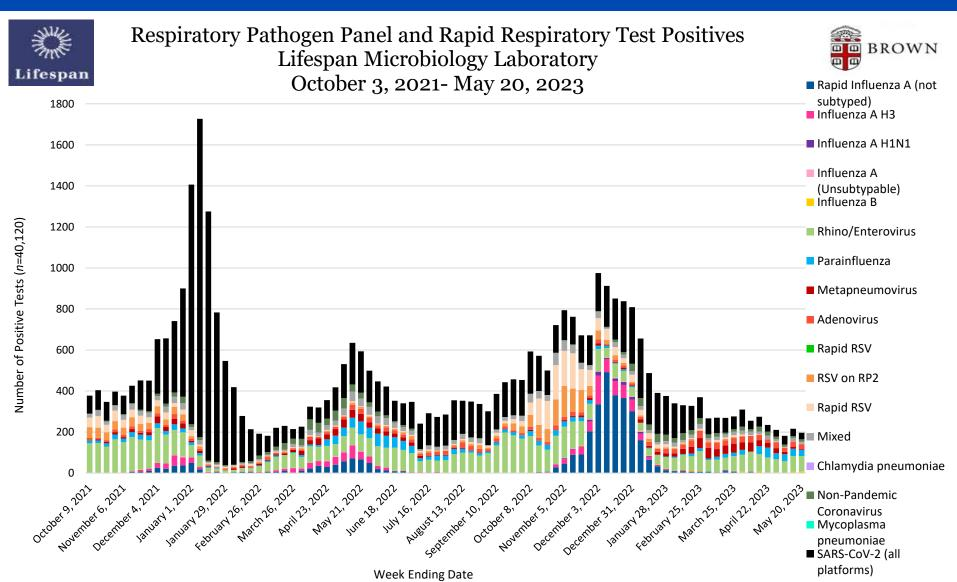
- Lifespan Laboratories utilize a multi-target respiratory pathogen panel (RP2) to diagnose respiratory infections, particularly in hospitalized individuals. These data are reported weekly to RIDOH along with data from all rapid molecular respiratory tests conducted at Lifespan Laboratories.
- The RP2 and rapid molecular test graphs includes all positive COVID tests at Lifespan facilities (combined under SARS-CoV-2, in black).
- Includes specimens collected from inpatients, ER visits and outpatient visits.
- These data allow RIDOH to track circulating respiratory pathogens other than influenza, with a particular emphasis on RSV.
- This source of RSV data is used to guide recommendations around preexposure RSV prophylaxis for vulnerable children in Rhode Island.

### Lifespan Respiratory Pathogen Panel and Rapid Respiratory Assays: 2021-2023 Summary

- Influenza circulation returned to pre-pandemic levels in the 2022-2023 season.
- SARS-CoV-2 peaked in January 2022, with the Omicron surge. This spike in COVID levels may have suppressed influenza activity, leading to a two-peaked, yet mild 2021-2022 influenza season.
- In contrast, in the 2022-2023 season, influenza A positivity peaked in December 2022, overtaking COVID levels at that time.
- RSV positivity rates were uncharacteristically high during the late summer and early fall of 2021, peaking in September 2021. Notably, this phenomenon followed the minimal RSV activity of the 2020-2021 season.
- RSV positivity again peaked during the fall of 2022, reaching unprecedented levels of disease activity even compared to pre-pandemic seasons.
- It is unclear how respiratory disease activity may further develop during future seasons, in the context of a more endemic SARS-CoV-2 virus.

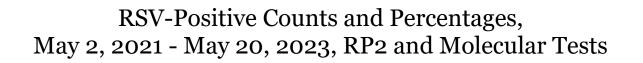
#### Lifespan Laboratories: Lifespan Respiratory Pathogen Panel and Rapid Molecular Test Results

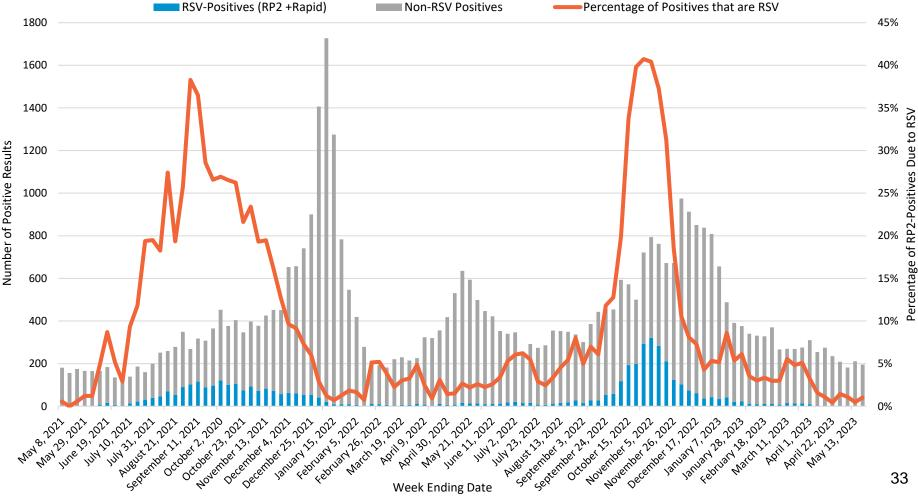




#### Lifespan Laboratories: RSV Results on All Platforms: Counts and Percentage of All Positives



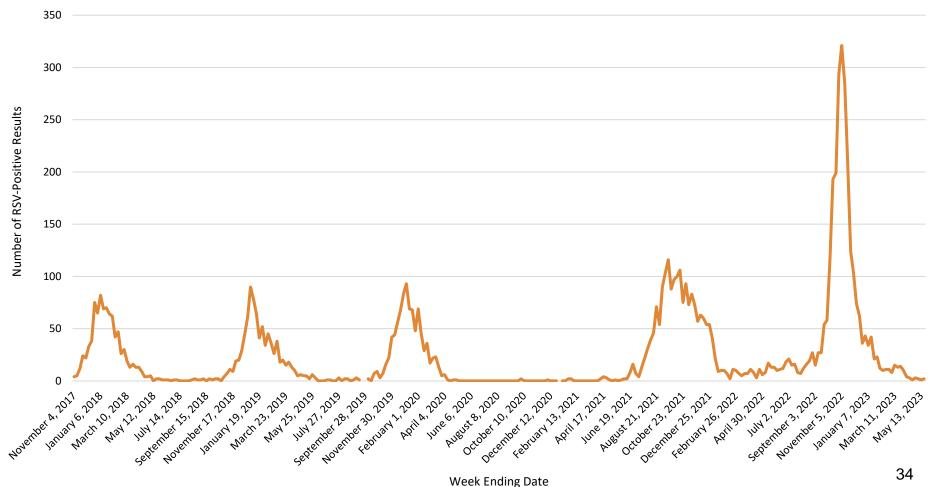




### Lifespan Laboratories: RSV Results on All Platforms: Season Comparison



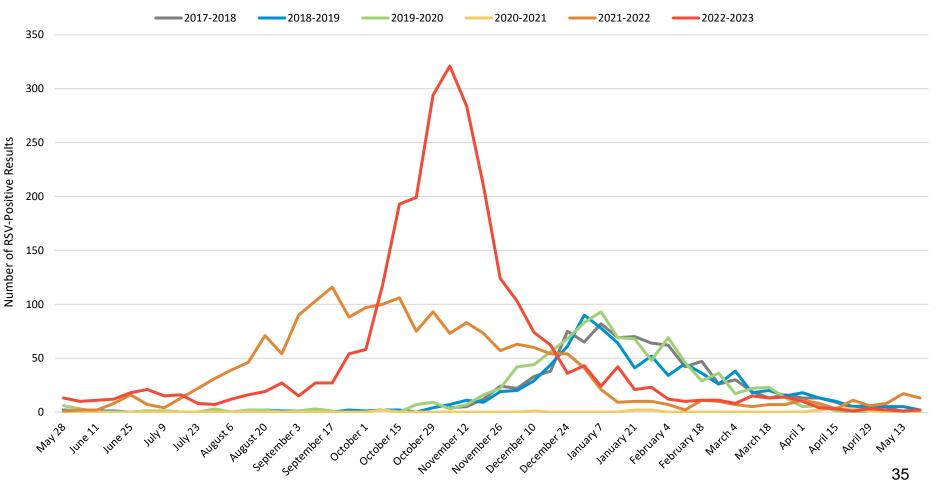
#### RSV Positive Results by Week, Lifespan, 2017-2023, RP2 and Rapid Molecular Tests



#### Lifespan Laboratories: RSV Results on All Platforms: Comparison Between Seasons



RSV Positive Results by Week and Calendar Year, Lifespan, 2017-2023, RP2 and Rapid Molecular Tests (MMWR weeks 21-20 view)





# Syndromic Surveillance

Electronic Surveillance System for the Early Notification of Community-Based Epidemics (ESSENCE)

#### Syndromic Surveillance: ESSENCE



- RIDOH utilizes the Electronic Surveillance System for the Early Notification of Community-Based Epidemics (ESSENCE) to collect and analyze emergency room data from all 10 acute-care hospitals in the state.
- ESSENCE queries the chief complaint and discharge diagnosis fields for each record to determine if the visit was due to a particular syndrome, such as Influenza-like illness (ILI) or COVID-diagnosed Illness (CODI).
  - CODI consists of select ICD-10 and SNOMED CT codes related to COVID-19 from the discharge diagnosis.
  - ILI consists of a fever AND (cough or sore throat) and excludes a COVID discharge diagnosis.
  - The RSV query pulls visits with chief complaints containing word combinations of RSV, bronchiolitis, or syncytial virus, along with select ICD-10 and SNOMED CT codes from the discharge diagnosis.
- The percentages of weekly visits due to ILI, CODI or RSV are calculated to determine the burden of those conditions in Rhode Island hospital emergency departments.
- Syndromic surveillance provides RIDOH a timely system for detecting and monitoring various health events.

### Syndromic Surveillance: Summary

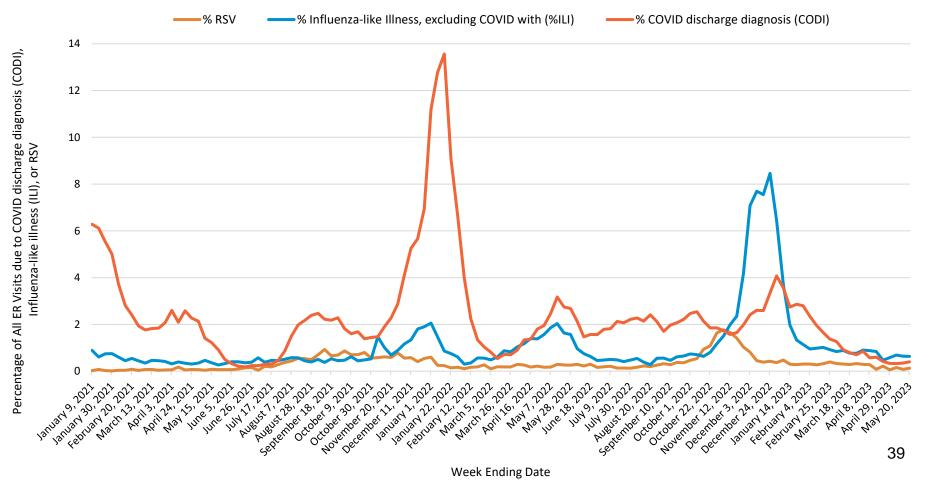


- The percentage of ED visits due to influenza-like illness peaked during December 2022, surpassing rates of ED visits due to COVID and RSV.
  - The percentage of ED visits due to COVID remained considerably lower during the 2022-2023 season, compared to its peak in January 2022 (2021-2022 season).
- Rates of influenza-like illness visits in ERs appear to have returned to pre-pandemic levels (peaking at 8.46% of ER visits during the 2022-2023 season, similar to 8.59% of ER visits during the 2019-2020 season).
- Weekly counts of RSV visits peaked in November 2022, surpassing counts observed during recent seasons (peaking at 191 weekly visits during the 2022-2023 season, compared to 135 weekly visits during the 2019-2020 season.)
- RSV visits were driven by the youngest age group, children aged 0-4 years. Young children are at high risk for severe illness due to RSV.

#### Syndromic Surveillance: Percentage of ED Visits Due to COVID, ILI, and RSV



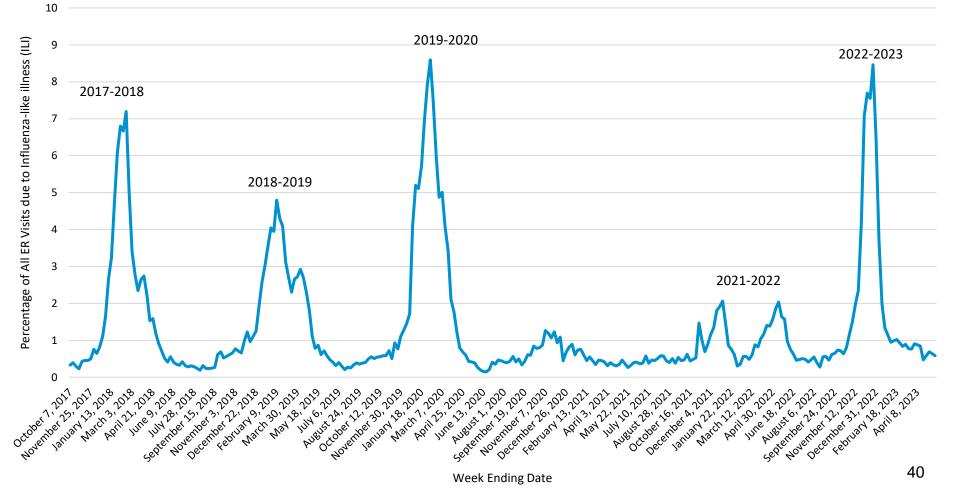
#### Weekly Percentages of COVID Diagnosis (CODI), Influenza-like Illness (ILI), and RSV Visits in Rhode Island ERs, Jan 2, 2021 - May 20, 2023, All Ages



#### Syndromic Surveillance: Percentage of ED visits due to influenza-like illness (excluding COVID), 2017-2023



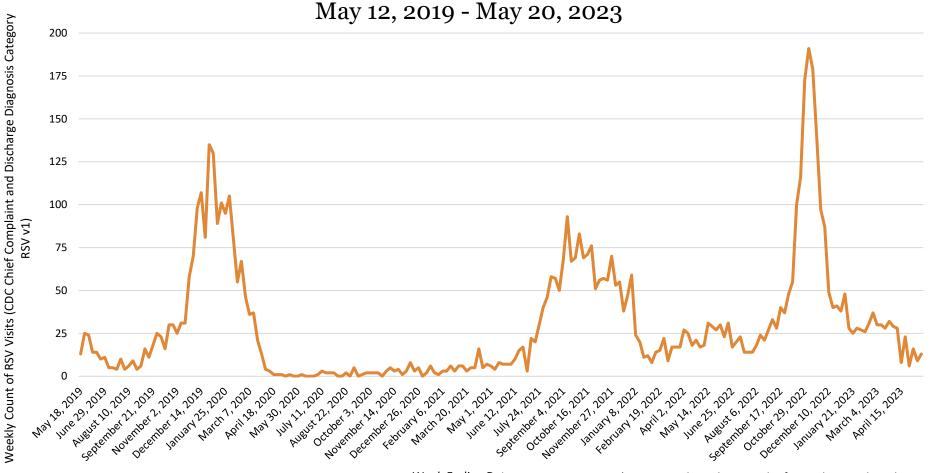
Weekly Percentages of Influenza-like Illness (Excluding COVID) Visits in Rhode Island ERs, 2017-2023 Seasonal Trends, All Ages, ESSENCE



#### Syndromic Surveillance: RSV Counts Over Time



#### Weekly Counts of RSV\* Emergency Department Visits in RI Hospitals, All Ages, ESSENCE Syndromic Surveillance,



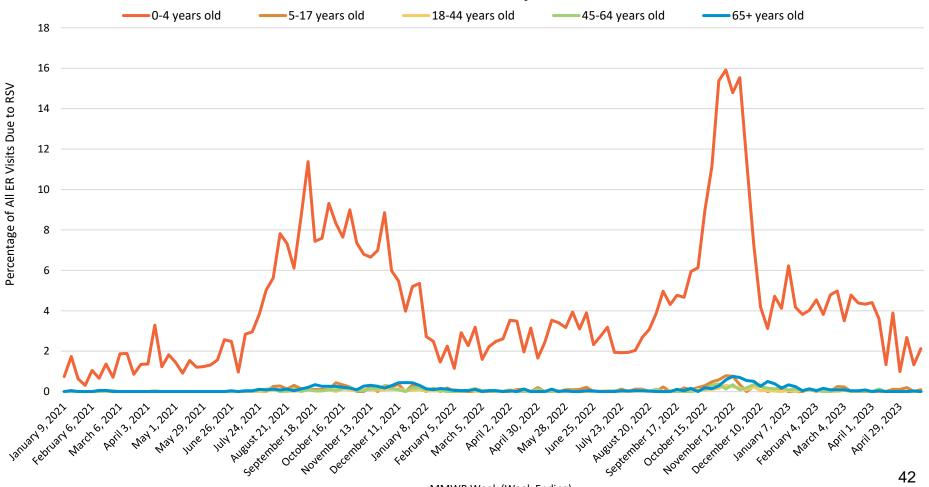
Week Ending Date

\*Cases matching the CDC Chief Complaint and Discharge Diagnosis Category "CDC Respiratory Syncytial Virus v1"

#### Syndromic Surveillance: Percent RSV by Age Group



Weekly % RSV Visits in Rhode Island ERs, Stratified by Age Group, Jan 2, 2021 - May 20, 2023





# Respiratory Outbreaks in Congregate Living Settings

#### Respiratory Outbreaks: Data Summary



- There were 101 non-COVID respiratory outbreaks in 84 different congregate living facilities during the 2022-2023 season, suggesting a return to prepandemic patterns. In comparison, there were 26 non-COVID respiratory outbreaks during the 2021-2022 season.
- Outbreaks peaked the second week of December, with 16 outbreaks reported in one week.
- The most common viruses in these outbreaks were influenza A (not subtyped) and influenza A (H3N2), together accounting for 63.4% of all outbreaks.
- 16 outbreaks were caused by more than one virus circulating simultaneously.
- There were an unprecedented number of RSV outbreaks reported during the 2022-2023 season. This is likely due to a combination of an early and severe RSV season and increased multiplex testing.

#### Respiratory Outbreaks: Congregate Living Surveillance



- Within a congregate living setting, such as a long term care facility, assisted living community, prison or hospital unit, a **respiratory outbreak** is defined as:
  - One lab-confirmed case of influenza
  - **Two cases of influenza-like illness** (ILI) within 72 hours of each other.

or

- All respiratory outbreaks are reportable to RIDOH.
- All potential influenza outbreaks with specimens submitted to RISHL are tested for both influenza and SARS-CoV-2. Some facilities have already testing using commercial laboratories prior to reporting to RIDOH and do not have further ill residents to test.
- Only symptomatic residents are swabbed during non-COVID respiratory outbreaks.
- Outbreaks that test negative for influenza and SARS-CoV-2 at RISHL are typically tested on a multitarget respiratory pathogen panel to identify the causative organism.
- COVID outbreaks in congregate living settings are tracked separately and are excluded from the following analyses.

#### Respiratory Outbreaks: Data Summary Continued



- Outbreak duration: the number of days between the first illness onset to 10 days after the last illness onset.
  - The average duration of outbreaks in the 2022-2023 flu season (mean duration=17 days) was similar to the 2018-2019 season average duration (mean duration=16.8 days). This was shorter than the average duration of outbreaks during the 2017-2018 season (mean duration=20 days).
- Vaccination among residents (self-reported):
  - Vaccination rates among facilities were lower in the 2022-2023 flu season compared with the 2018-2019 and 2017-2018 seasons.
  - For 2022-2023, the mean vaccination rate was 74% and the median was 83%.
  - For 2018-2019, the mean vaccination rate was 80% and the median was 88%.
  - For 2017-2018, the mean vaccination rate was 87% and the median was 92%.

# Respiratory Outbreaks: Pathogen Counts and Percentages

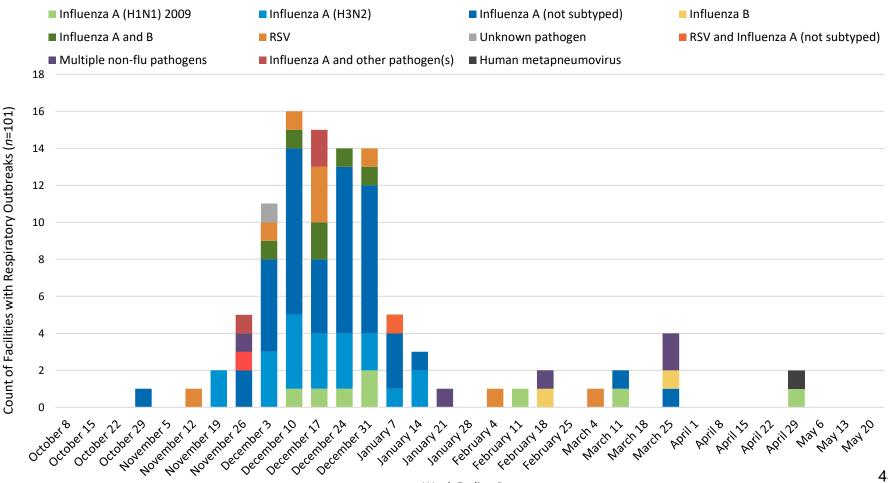


Respiratory Outbreaks by Pathogen		
Strain	2022-23 Season (n=101)	
	N	%
Influenza A (not subtyped)	44	43.6%
Influenza A (H3N2)	20	19.8%
Influenza A (H1N1) 2009	8	7.9%
Influenza A and B	6	5.9%
Influenza B	2	2.0%
RSV and Influenza A (not subtyped)	2	2.0%
RSV	9	8.9%
Human metapneumovirus	1	1.0%
Influenza A and other pathogen(s)	3	3.0%
Multiple non-flu pathogens	5	5.0%
Unknown pathogen	1	1.0%

#### **Respiratory Outbreaks: Pathogen Counts** by MMWR Week

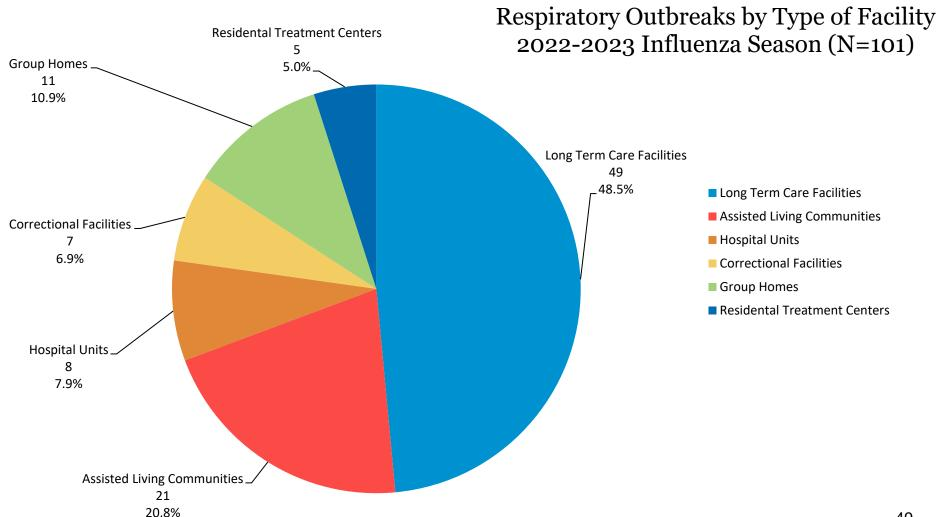


Respiratory Outbreaks in Congregate Living Facilities, by Strain and MMWR Week, 2022-2023



### Respiratory Outbreaks: Facility Type







# Influenza-Associated Deaths

## Influenza-Associated Deaths



- In the 2022-2023 flu season, there were 32 influenzaassociated deaths, consistent with pre-COVID influenza seasons. In comparison, there were 3 deaths during the 2021-2022 season.
- An influenza-associated death is defined, for surveillance purposes, as the following:
  - a death resulting from a clinically compatible illness that was confirmed to be influenza by an appropriate laboratory or rapid diagnostic test. There should be no period of complete recovery between the illness and death.
- Influenza-associated deaths became reportable by regulation in Rhode Island in 2013.

### Influenza-Associated Deaths: Data Summary



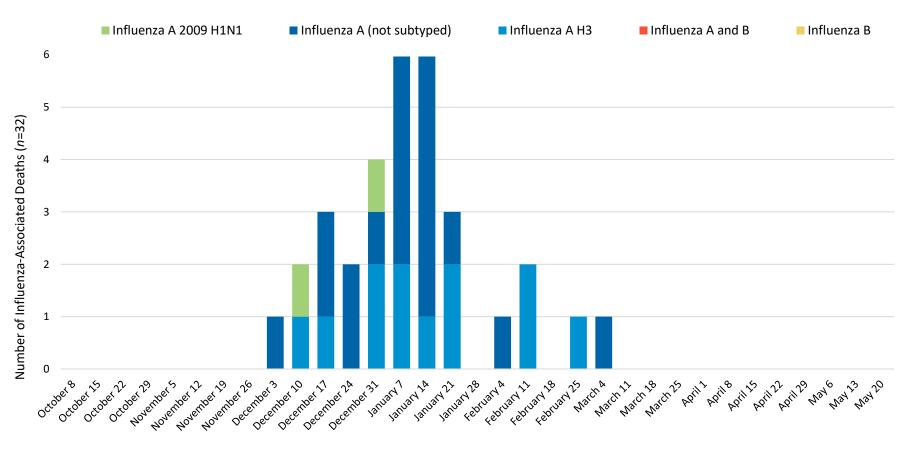
- Of the 26 individuals with known vaccination status, 19 had received vaccine in the 2022-2023 flu season (73%).
- 84% of deaths occurred in adults 65 years or older.
- 97% of deaths occurred in adults 50 years or older.
- All deaths were associated with influenza A viruses.
- Individuals with underlying conditions are at increased risk of influenza mortality. Of the 30 individuals with a known medical history, common conditions included:
  - Hypertension (63%)
  - COPD (47%)
  - Hyperlipidemia (30%)
  - Cancer (23%)
  - Atrial fibrillation (23%)
  - Diabetes (23%)

- Alzheimer's/dementia (23%)
- Coronary artery disease (20%)
- Congestive heart failure (20%)

## Influenza-Associated Deaths: Strain and MMWR Week



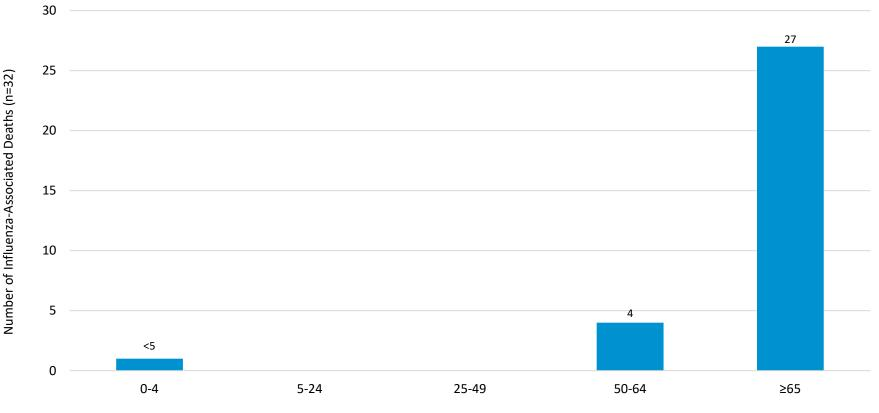
#### Influenza-Associated Deaths by Strain and MMWR Week, Rhode Island, 2022-2023 Influenza Season



## Influenza-Associated Deaths: Age Group



# Influenza-Associated Deaths by Age Group, Rhode Island, 2022-2023 Influenza Season



# Influenza-Associated Deaths



Influenza Season	Total Number of Influenza- Associated Deaths*	
2022-2023	32	
2021-2022	3	
2020-2021	0	
2019-2020	20	
2018-2019	39	
2017-2018	60	
2016-2017	33	
2015-2016	14	

\*Defined as a death resulting from a clinically compatible illness that was confirmed to be influenza by an appropriate laboratory or rapid diagnostic test. There should be no period of complete recovery between the illness and death.

# Acknowledgements



- Rhode Island's strong influenza surveillance system depends upon earnest participation by clinicians, laboratorians, administrators and staff at hospitals, long term care facilities, universities, and urgent cares. Thank you for all that you do.
- Influenza surveillance is conducted by a team in the Center for Acute Infectious Disease Epidemiology. Thank you to Emma Creegan, Lara Grenier, Brandi Hansen, Patricia McAuley, Daniela Quilliam, Diann Sullivan, and Alyson Thurber for your skillful work.
- Thank you to colleagues at the Rhode Island State Health Laboratories and Department of Information Technology: Kayla Borges, Ashley Camara, Dr. Glen Gallagher, Dr. Richard Huard, Marianne Lucas, Adam Miller, Mark Spaltholz, Alyssa Zannini (RISHL) and Maria LenaWilson (DoIT).
- Questions can be directed to Abby Berns by emailing <u>abby.berns@health..ri.gov</u> or by calling 401-222-2577

# Methods and References



- Rhode Island real-time influenza data
- <u>Summary</u> of U.S. Influenza Surveillance System
- CDC's weekly <u>FluView</u>
- Overview of available influenza laboratory tests
- CDC <u>preliminary estimates</u> of 2022-2023 seasonal influenza vaccine effectiveness
- RIDOH summaries of the <u>2018-2019</u>, and <u>2020-</u> <u>2021</u> influenza seasons